
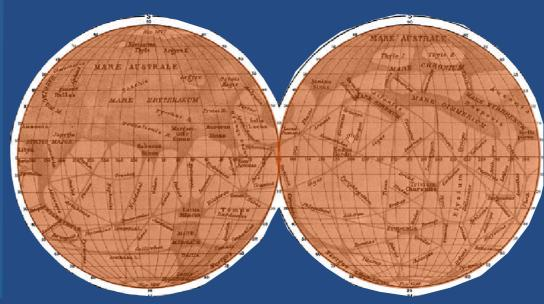
Evolution of Atmospheres

A message from Our

Foundar




Percival Lowell's planetology: Worlds form hot and dry out as they age.




"Canaliform features" on 19th century Mars

A message from Our


Faindar




Large worlds cooled slowly, and were still evolutionarily young in 1895,




"while in the moon we gaze upon the last sad age of decrepitude..."




"...a world almost sans air, sans sea, sans life, sans everything."




"As the heat dissipates,




the body begins to solidify,




starting with the crust.




For cosmic purposes




it undoubtedly remains
plastic,




but cracks of relatively small size




are both formed and persist.




Into these the surface water seeps.




"With continued refrigeration the crust thickens,



more cracks are opened,



and more water given lodgement within



to the impoverishment of the seas."

Lowell accepted Kelvin's chronology

- 1. The Earth cooled by thermal conduction. The thermal gradient at the surface indicated an age of 25 Ma
- 2. The Sun shone by gravitational contraction. Energy conservation indicated an age of 25 Ma

Earth's Moon formed by the impact of a Mars-sized planet with the Earth.

The impact took place 30 to 100 million years after the origin of the solar system.

That was 4.5 billion years ago, give-or-take

The planet that hit the Earth seems to have resembled Mars in many ways, not just its size

Earth's Moon formed by the impact of a Mars-sized planet with the Earth.

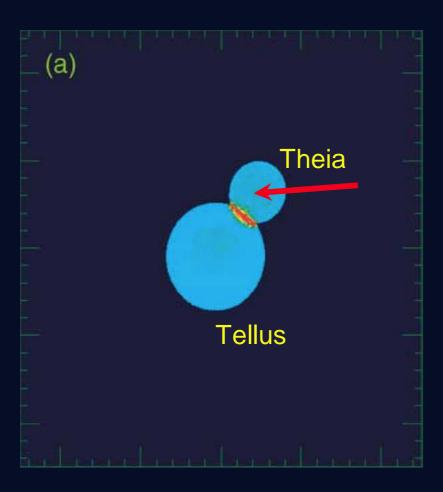
The impact took place 30 to 100 million years after the origin of the solar system.

That was 4.5 billion years ago, give-or-take

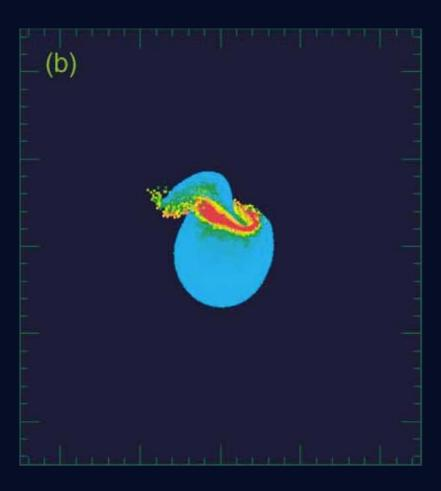
The planet that hit the Earth seems to have resembled Mars in many ways, not just its size

This is what happened to it:

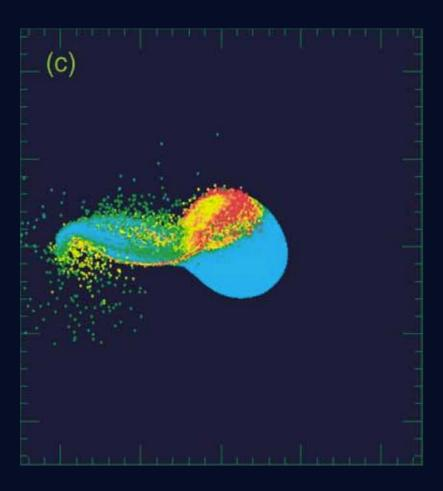
Moon-forming impact

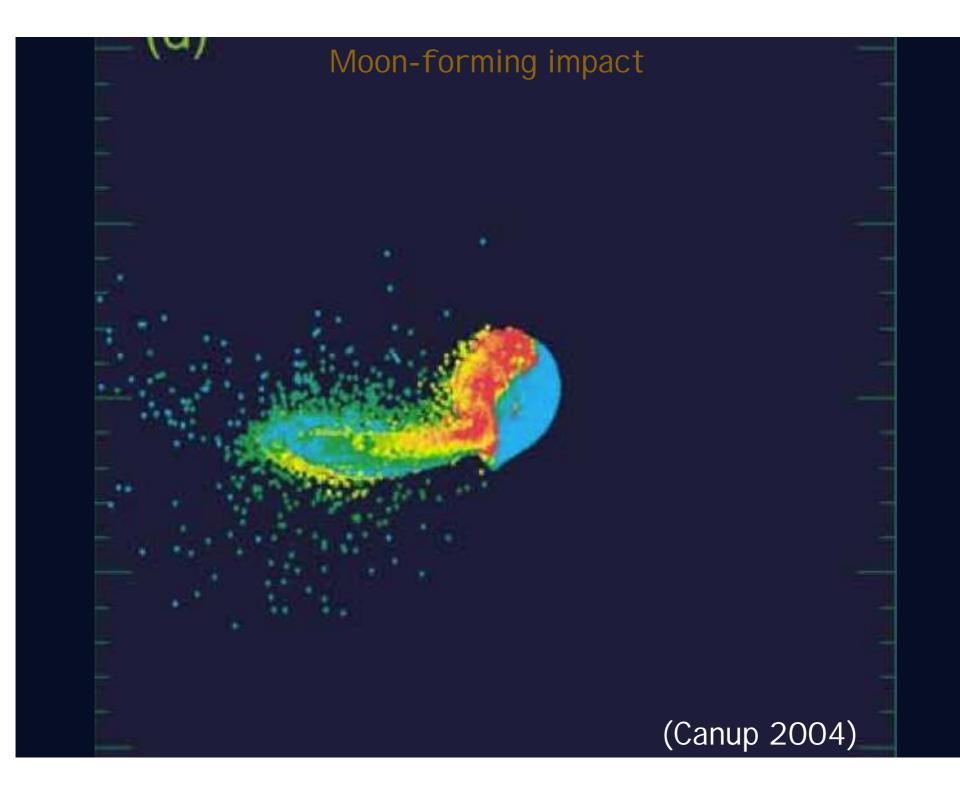


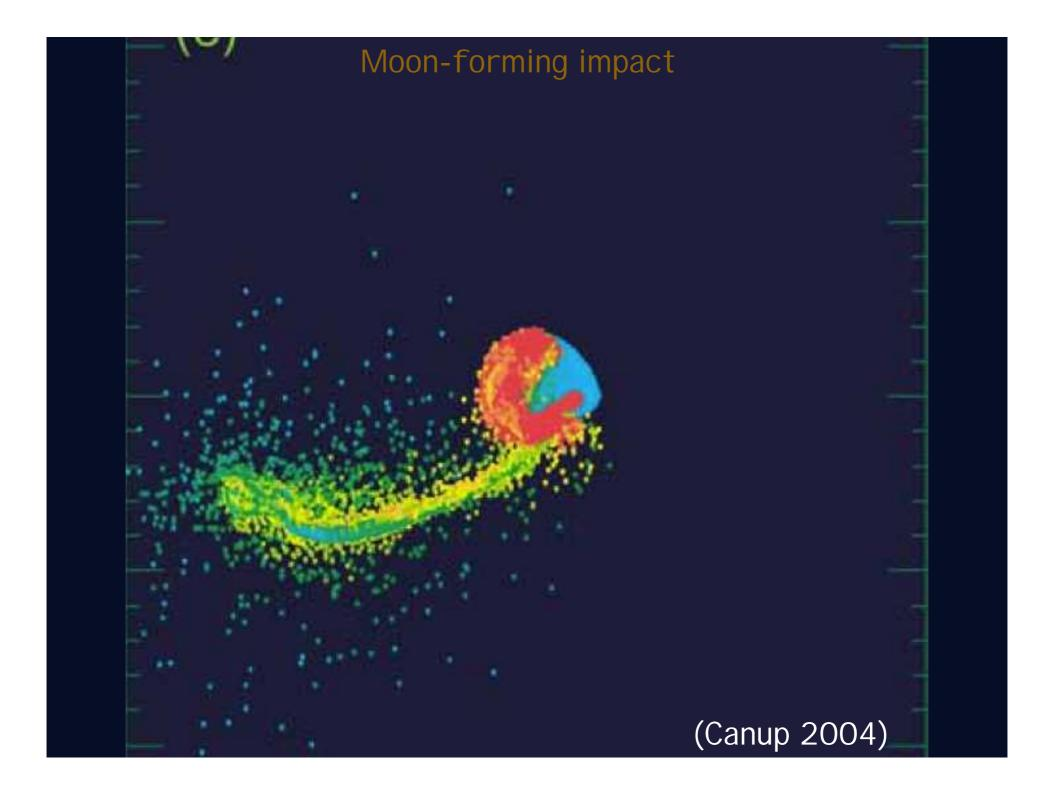
Moon-forming impact

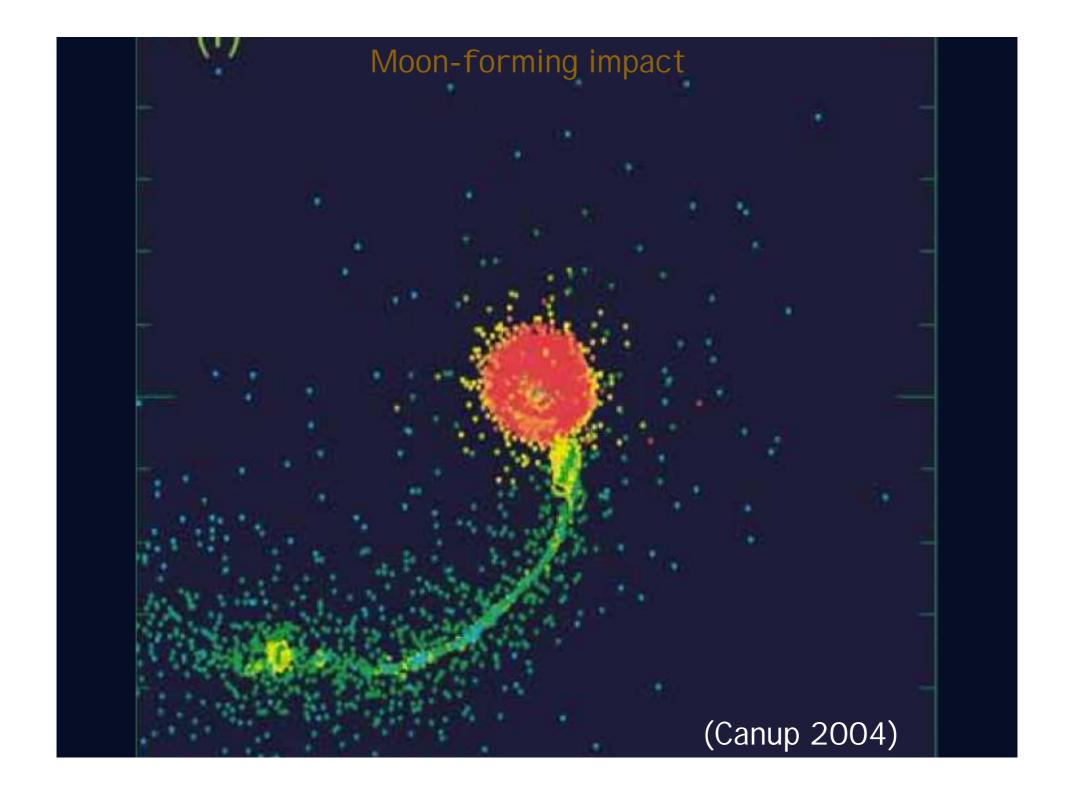


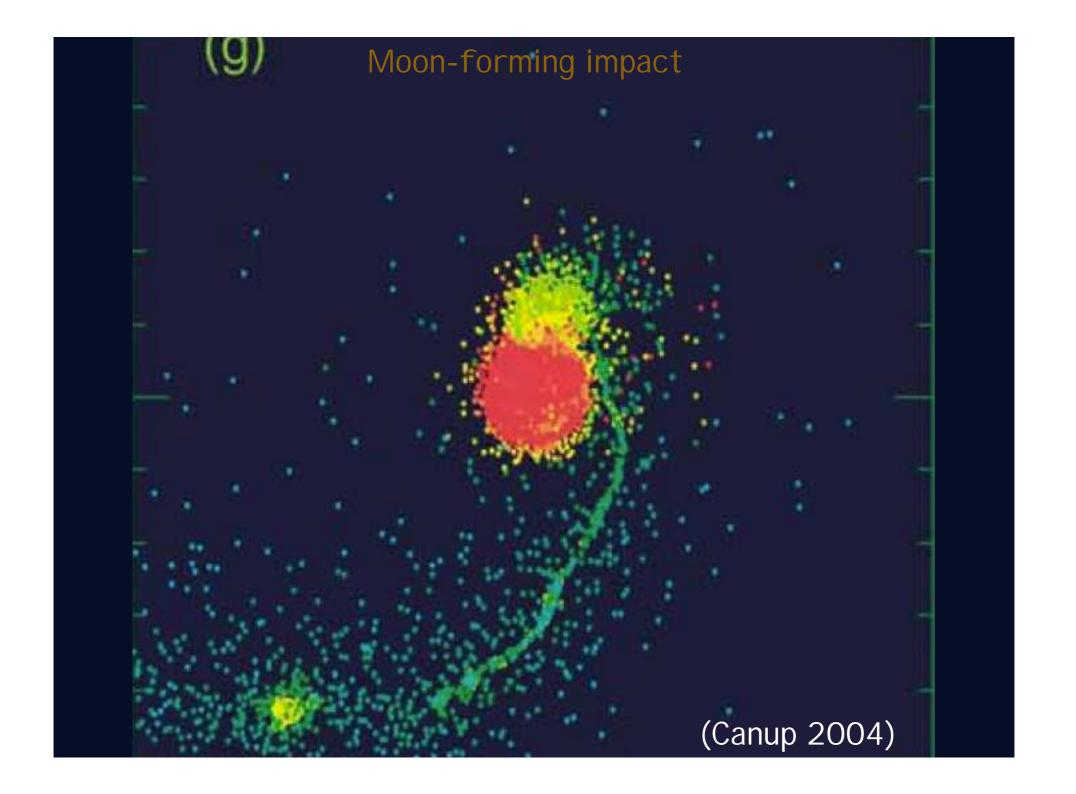
Moon-forming impact









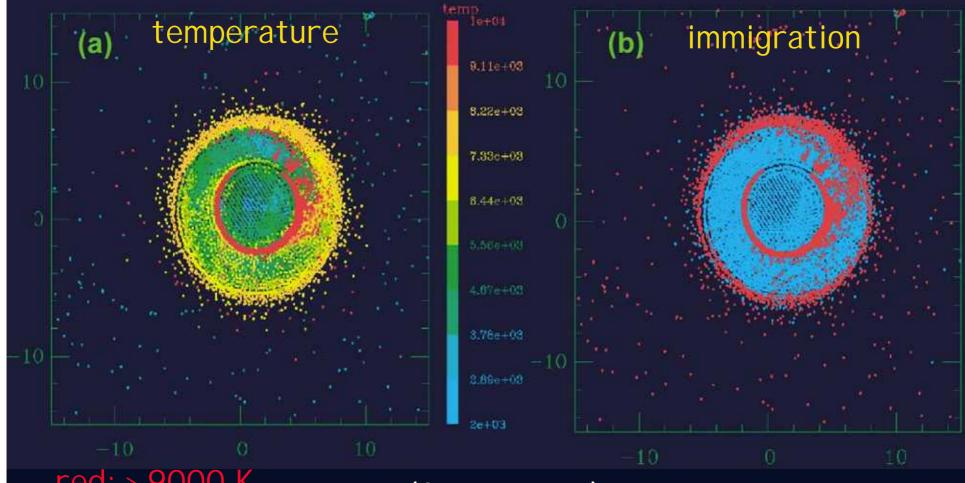


Recap of arguments in favor of the Moon-forming impact:

- 1. The Moon has the general composition of a planetary mantle, but has only a tiny iron core
- the Moon was made from the mantle of an evolved planet
- 2. numerical simulations show that a giant impact separates core from mantle
- the core of the evolved planet merged with Earth's core
- 3. the mechanics work out: the impact gives the right angular momentum and energy
- 4. All other theories are fatally flawed. (this is a weak argument, but one that people find convincing)

Our focus here will be on the Earth

Earth 20 hours after the Moon-forming impact



red: > 9000 K

yellow: 6000-8000 K

green: 4000-6000 K

blue: 2000-4000 K

(Canup 2004)

red = from Theia

blue = from Earth

After the impact

silicate vapor atmosphere

top of core is extremely hot

interior is melted

some atmosphere is lost but oceans are retained (Genda, Abe, 2005.)

day is ~5 hours long, month is slightly longer

and there is a moon

Modeling is based on three constraints:

- 1. Conservation of Energy
- 2. The Faint Young Sun
- 3. The Runaway Greenhouse Effect

The Runaway Greenhouse Effect is usually told as a cautionary tale to young planets:

"If you go too close to the Sun, you'll end up like Venus!"

QuickTime™ and a TIFF (Uncompressed) decompressor are needed to see this picture.

Runaway



not enough

there is an upper limit to how much Earth can radiate to back to space if there is liquid water



QuickTime™ and a TIFF (Uncompressed) decompressor are needed to see this picture.

the oceans evaporate

Runaway



not enough

there is an upper limit to how much Earth can radiate to back to space if there is liquid water

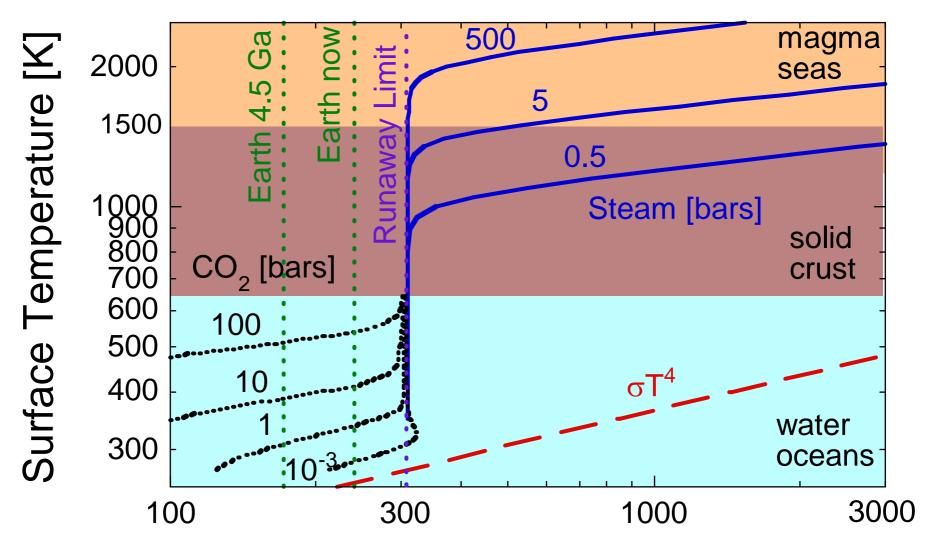
too much

QuickTime™ and a TIFF (Uncompressed) decompressor are needed to see this picture.

the oceans evaporate

until it begins to melt

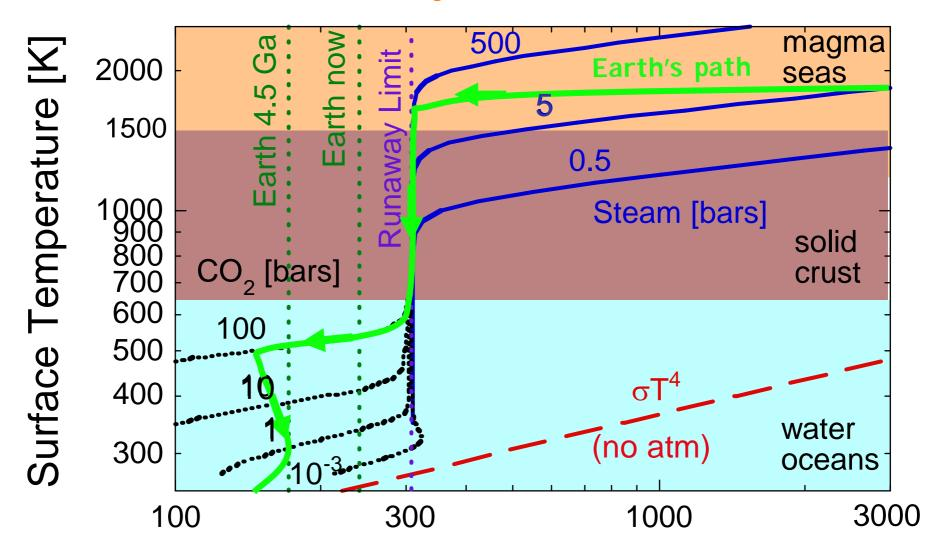
The Runaway Greenhouse Effect



Planetary (thermal) Radiation [Watts/m²] adapted from work by Yutaka Abe

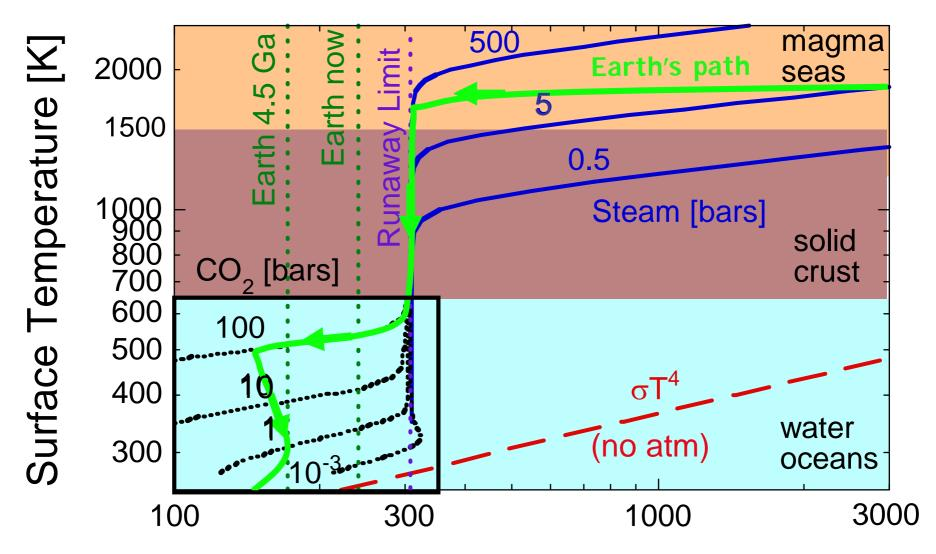
When Earth cools after the Moon-forming Impact, the Runaway Greenhouse Effect runs backwards

The Runaway Greenhouse Effect

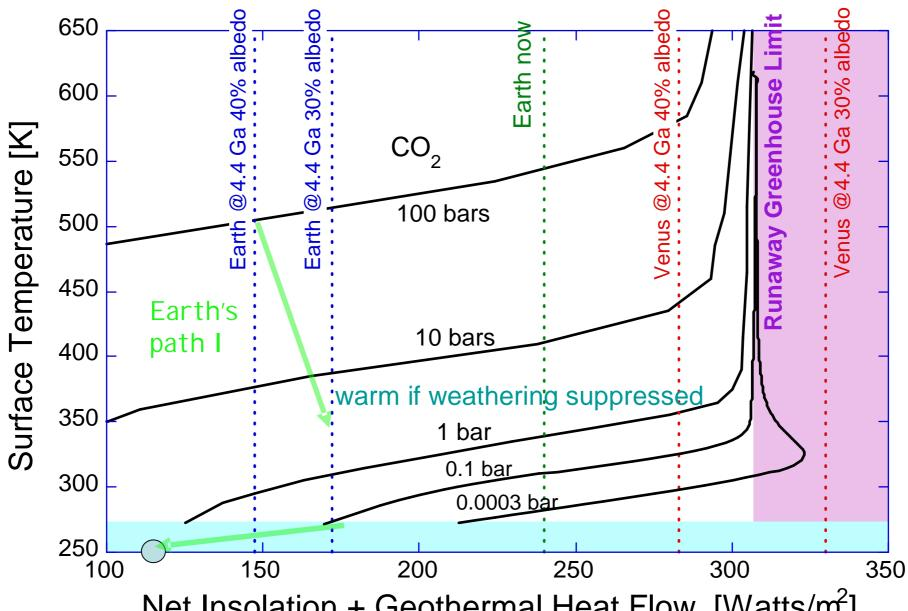


Planetary (thermal) Radiation [Watts/m²] adapted from work by Yutaka Abe

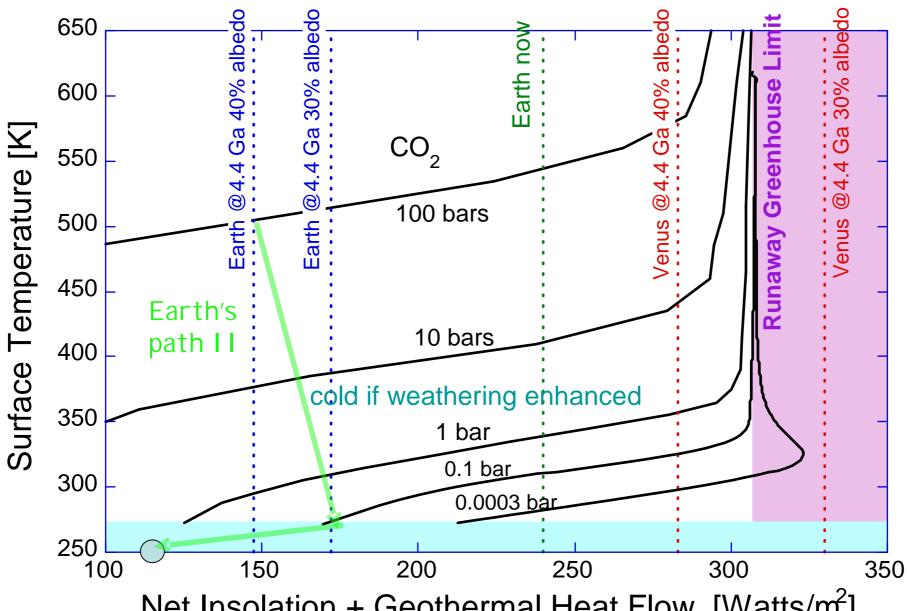
The Runaway Greenhouse Effect



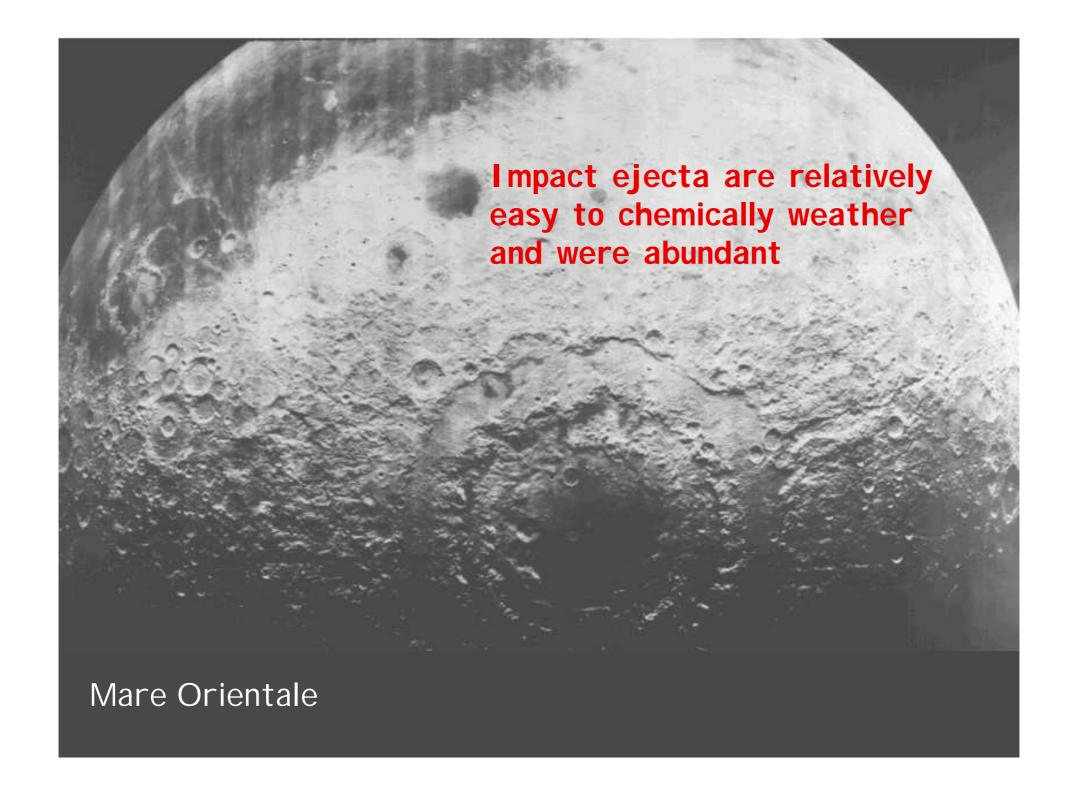
Planetary (thermal) Radiation [Watts/m²] adapted from work by Yutaka Abe




Net Insolation + Geothermal Heat Flow [Watts/m²] adapted from work by Yutaka Abe

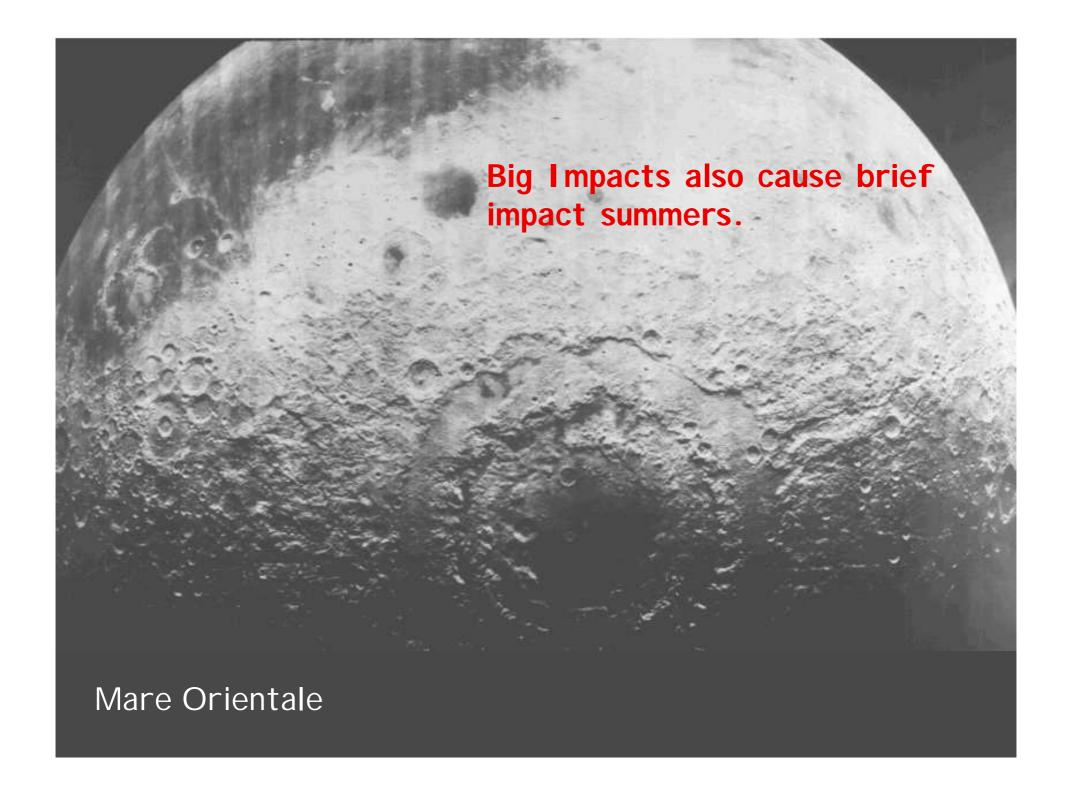


Net Insolation + Geothermal Heat Flow [Watts/m²] adapted from work by Yutaka Abe

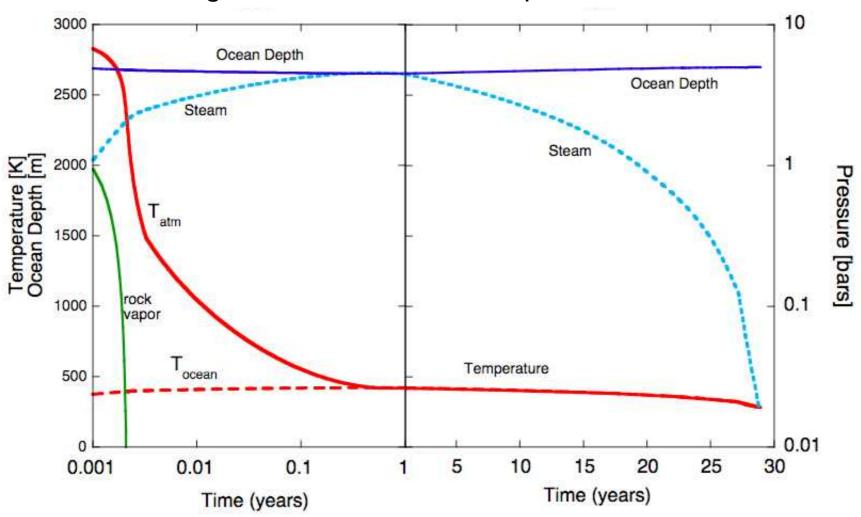


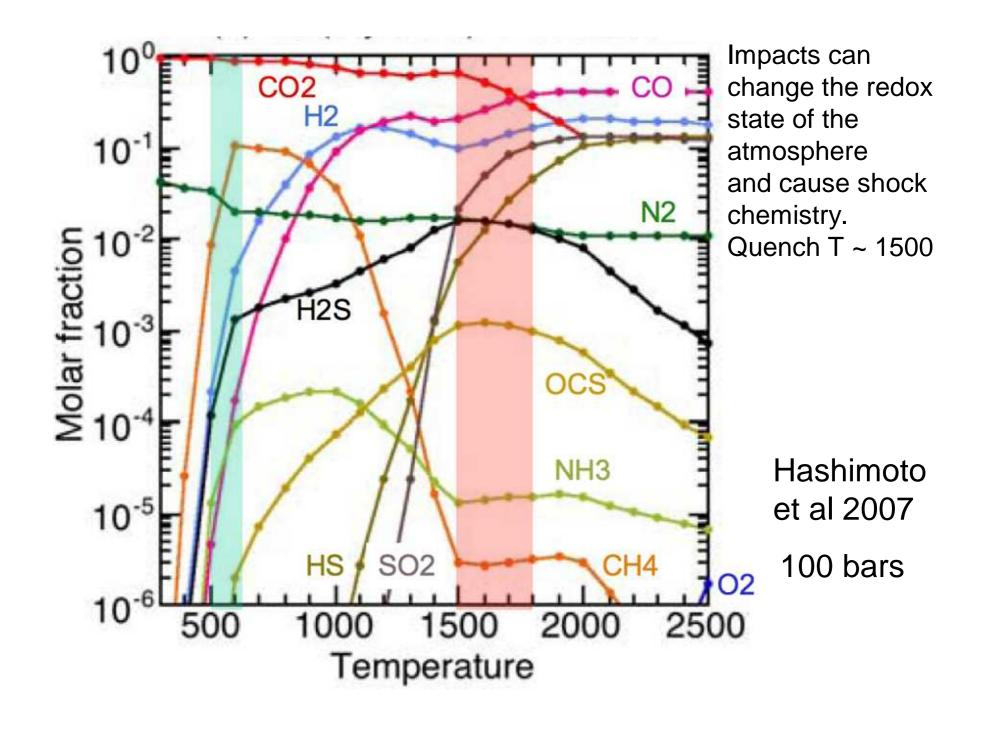
Hadean I ceball Earth (tentative model)

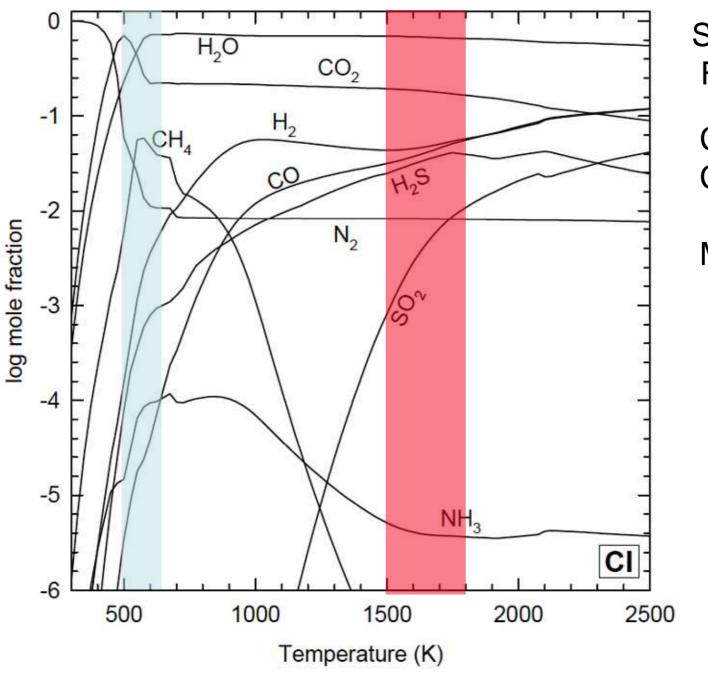




10³³ ergs - Orientale size impact on Earth



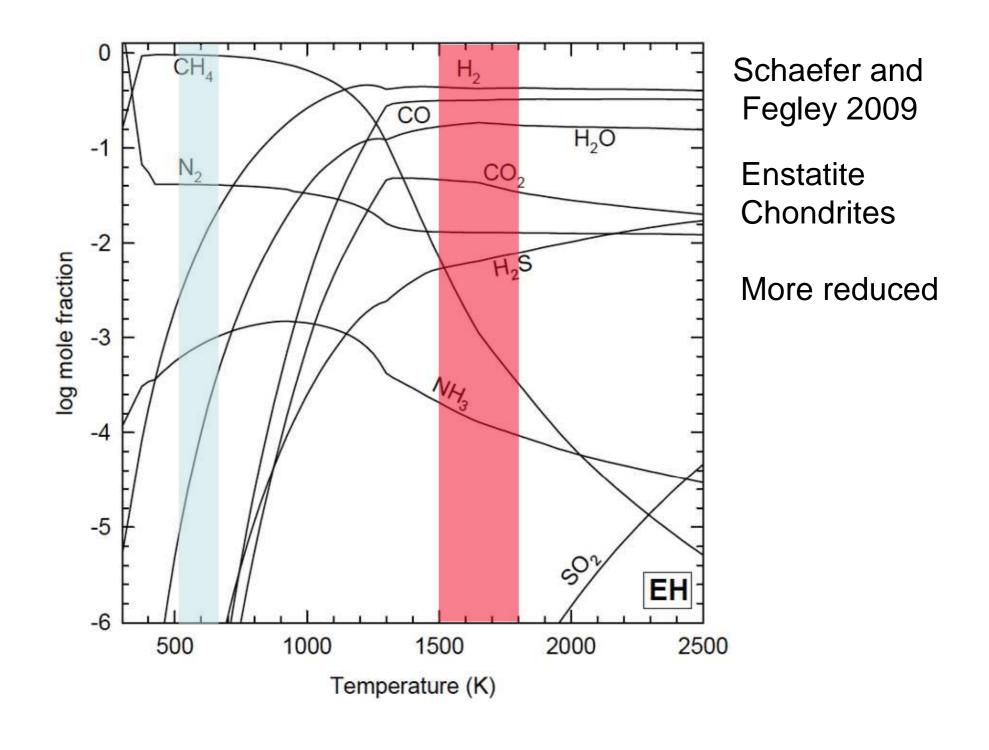




Schaefer and Fegley 2009

Carbonaceous Chondrites

More oxidized



Life on CO

Carboxydotrophy:

$$CO + H_2O -> CO_2 + 2H^+ + 2e^-$$

e.g. Rhodospirillum rubrum

Methanogenesis:

$$4CO + 2H_2O -> CH_4 + 3CO_2$$

e.g. Methanobacterium thermoautotrophicum

They eat water!

Oxygen

From each according to their ability To each according to their need

or

microbes control the means of production

A general trend: oxidation of planetary surfaces/atmospheres

Mars - O_2 atmosphere, strongly oxidized surface: $MgSO_4$, $KCIO_4$, CaO_2 , H_2O_2 ... Oxidation is from photolysis. But photolysis does not explain net oxidation of surface. What is needed is $H_2O \rightarrow O$ (crust, atm) + 2H (space)

Meteorite Parent Bodies (asteroids) are more oxidized than the solar nebula.

Also requires H escape

A general trend: oxidation of planetary surfaces/atmospheres

Earth - O₂ atmosphere.

O₂ is from photosynthesis. But photosynthesis does not explain net oxidation of crust.

Either:

```
CO_2 \rightarrow O_2 (atm) + C (mantle)
or
2H_2O \rightarrow O_2 (atm) + 4H (space)
```

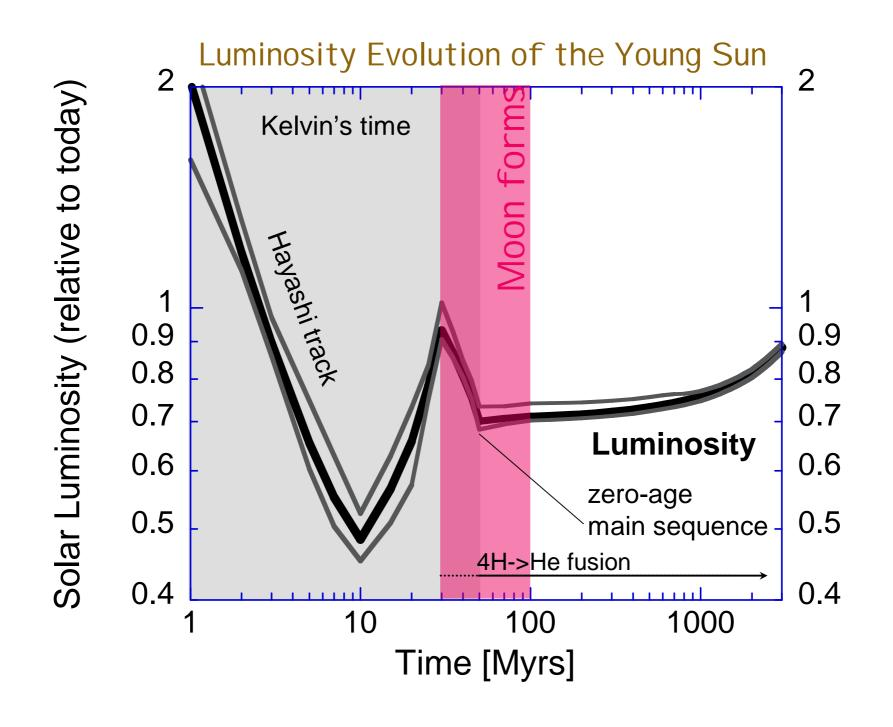
Loss of H to space is irreversible

A general trend: oxidation of planetary surfaces/atmospheres

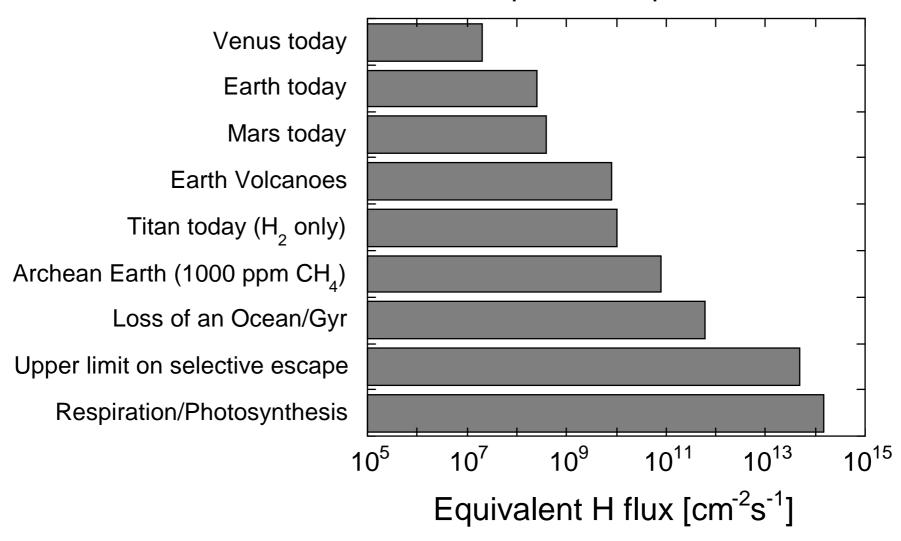
Titan: H₂ escape is observed. C₂H₂ etc are more oxidized than CH₄

Europa, Ganymede, Callisto all have very thin O₂ atmospheres. Europa is most evolved and apparently more oxidized. H escape.

Venus? High D/H, very little H₂O. Where did O go? If very early in solar system, O can escape. Otherwise, O must be in crust/mantle



Equivalent H Escape Rates



Current H escape fluxes - Earth

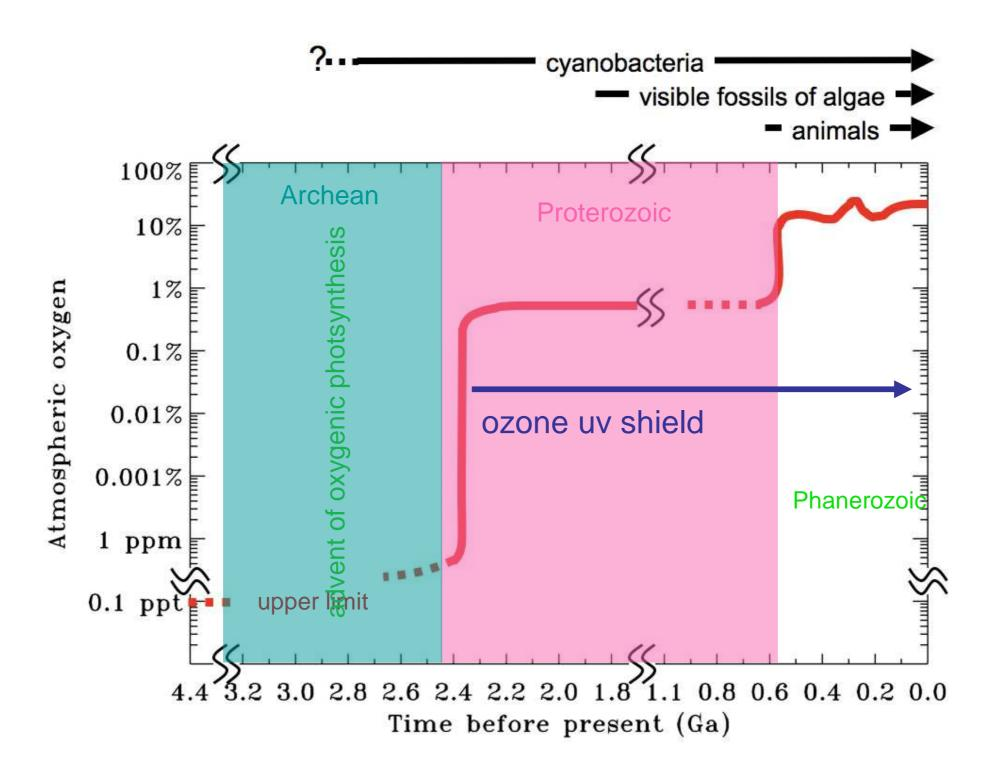
```
\phi_{lim} (H) ~ 2.5x10<sup>8</sup> cm<sup>-2</sup>s<sup>-1</sup> diffusion-limited (\SigmaH = 12ppm in stratosphere) ~ 1 m of lost H<sub>2</sub>O per Gyr ~ 0.1 bar O<sub>2</sub> per Gyr
```

if 1000 ppm CH₄ greenhouse in late Archean,

$$\phi_{\text{lim}}$$
 (H) ~ 8x10¹⁰ cm⁻²s⁻¹

- ~ 400 m of lost H₂O per Gyr
- ~ 40 bars of O₂ generated per Gyr

Behold the Power of Escape!



Classic Indicators of a rise of free Oxygen ca. 2.3 Ga:

- first appearance of rusty soils:
 - change from greybeds to redbeds
 - Ce⁺⁴ appears in paleosols
 - siderite (FeCO₃) disappears from paleosols
- disappearance of abundant detrital reduced minerals:
 siderite, pyrite, uraninite (insoluble U+4)
- delayed disappearance of BIFs

Newer, better Indicator of a rise of O_2 2.46 Ga:

• change in sulfur isotope fractionation at 2.46 Ga

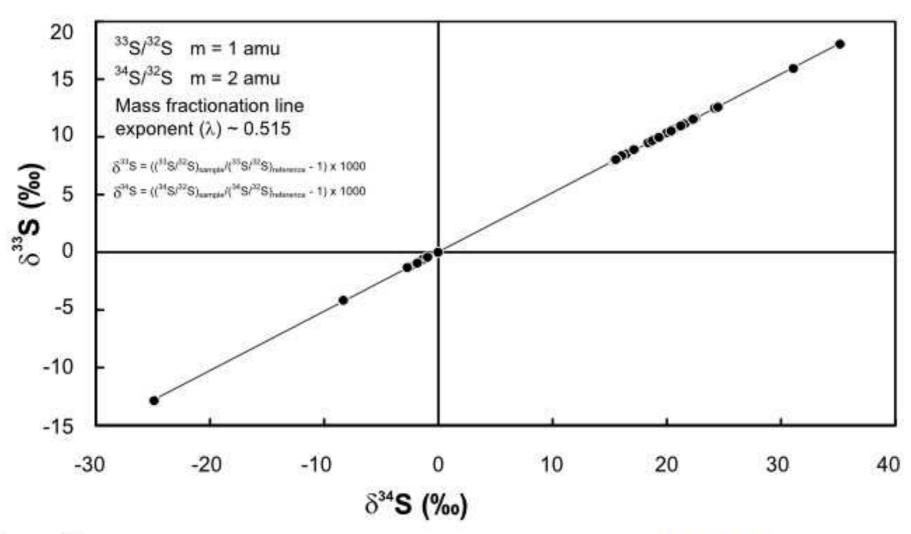
There are 4 stable isotopes of sulfur: 32, 33, 34, 36.

Most reactions fractionate in proportion to mass.

Often the heavy isotope accumulates in the strongest bond.

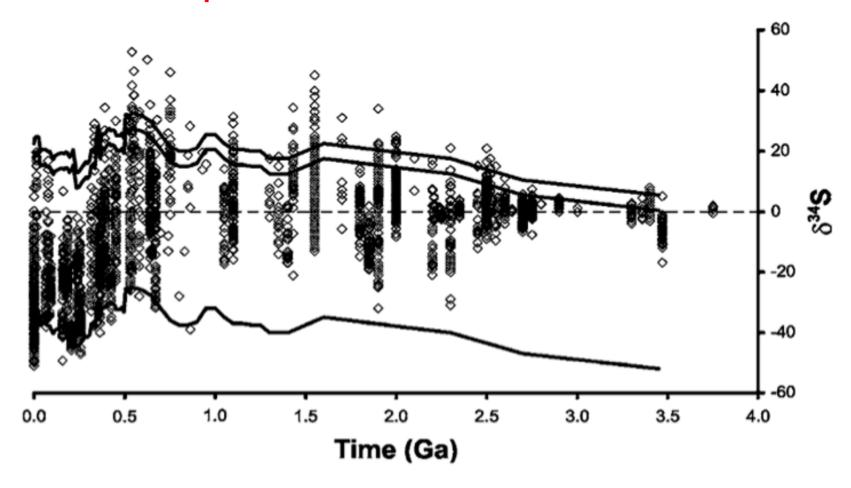
E.g., if for some reason an organism prefers ³³S to ³²S, it will prefer ³⁴S twice as much.

δ³⁴S ("little delta 34S") measures the preference.



 δ^{33} S vs. δ^{34} S for terrestrial sulfide and sulfate younger than 2.0 Ga [7–9,26,50]. The array define with $^{33}\lambda$ = 0.515. This terrestrial mass fractionation line does not reflect a single fractionation pre effects of the various mass-dependent fractionation processes that have operated over Earth's hierts the mass differences among 32 S, 33 S, and 34 S and arises because the drive for mass-dependent alf as strong for δ^{33} S variations as it is for δ^{34} S variations.

Mass Dependent Sulfur Fractionation



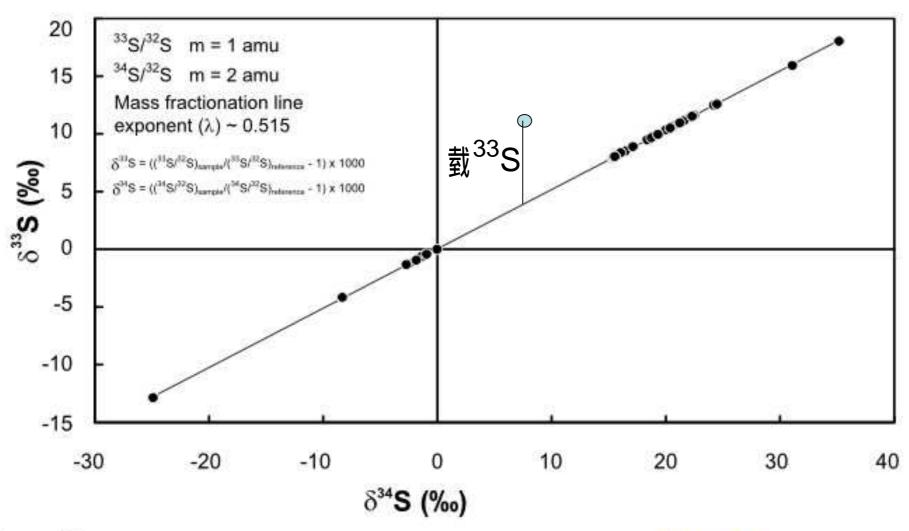
The widening envelope of sulfur fractionation implies that sulfate becomes more available. Sulfate reducers outcompete methanogens, and sulfate can be used eat methane.

Some atmospheric photochemical processes do not fractionate according to mass.

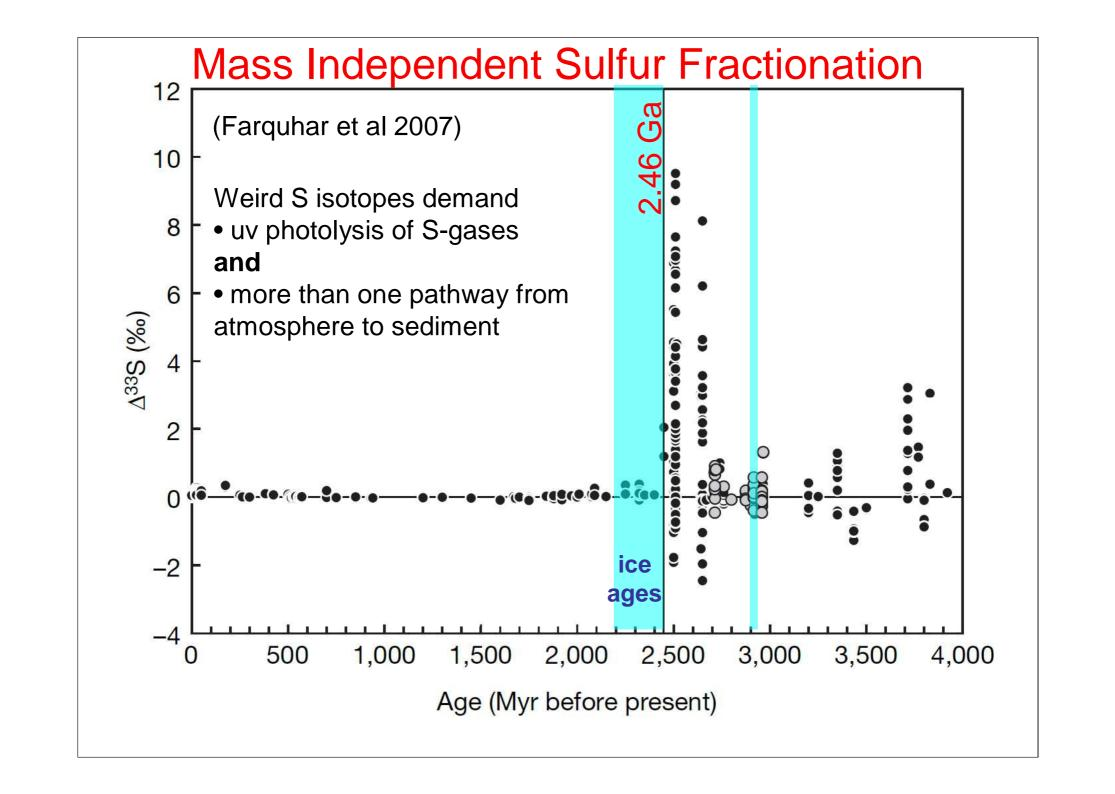
This is called "mass-independent fractionation" even though the fractionations are a function of mass. For sulfur these occur when there is no O_2 or O_3 in air

 Δ^{33} S ("Big Delta 33S") is the deviation of δ^{33} S (little delta 33S) from fractionation in proportion to mass.

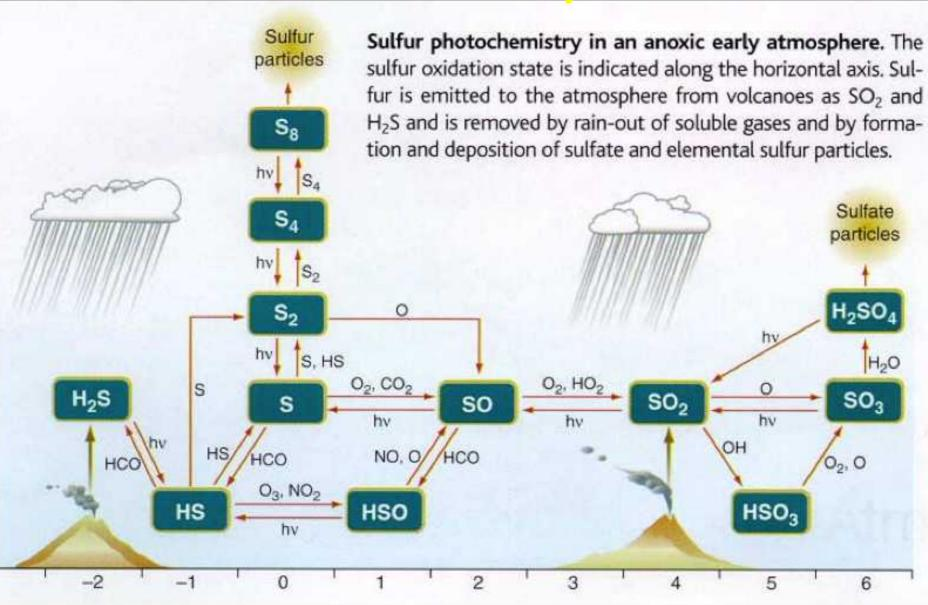
 Δ^{36} S ("Big Delta 36S") is the equivalent for 36 S.



 δ^{33} S vs. δ^{34} S for terrestrial sulfide and sulfate younger than 2.0 Ga [7–9,26,50]. The array define with $^{33}\lambda$ = 0.515. This terrestrial mass fractionation line does not reflect a single fractionation pre effects of the various mass-dependent fractionation processes that have operated over Earth's hierts the mass differences among 32 S, 33 S, and 34 S and arises because the drive for mass-dependent alf as strong for δ^{33} S variations as it is for δ^{34} S variations.



Archean Sulfur Cycle



Kasting, Science (2001) Redrawn from Kasting et al., OLEB (1989)

photochemical modeling assumptions

1-D time-dependent integrations to steady-state

hydrogen escape by diffusion-limited flux

SO₂, H₂, CO from volcanic sources

Either

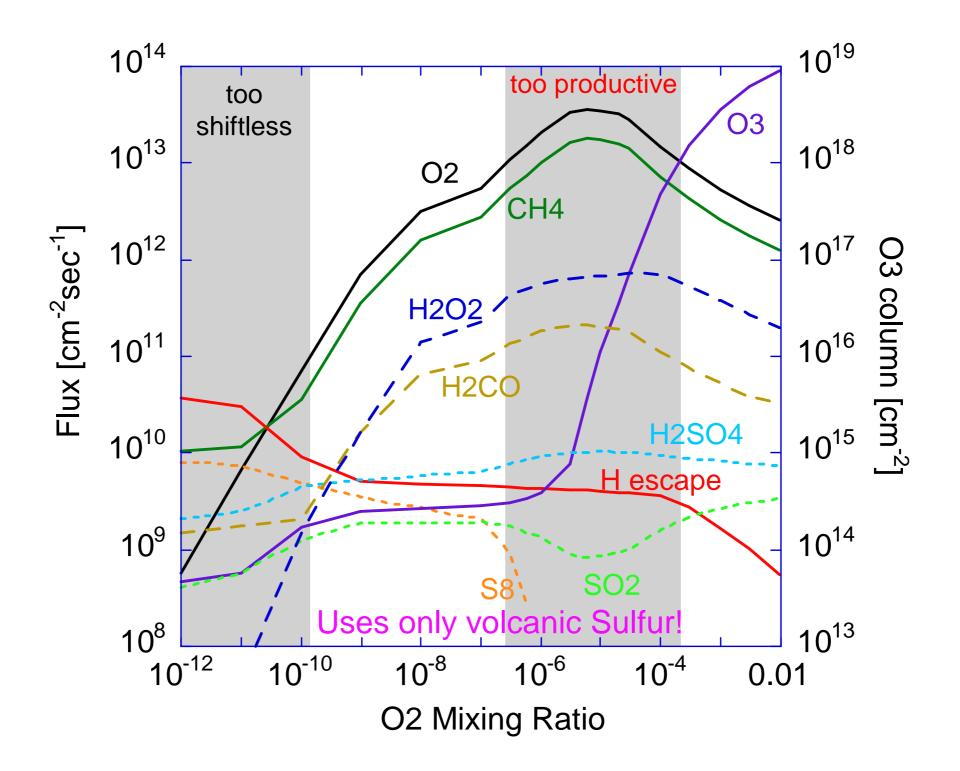
or

O₂ and CH₄ held at constant mixing ratios

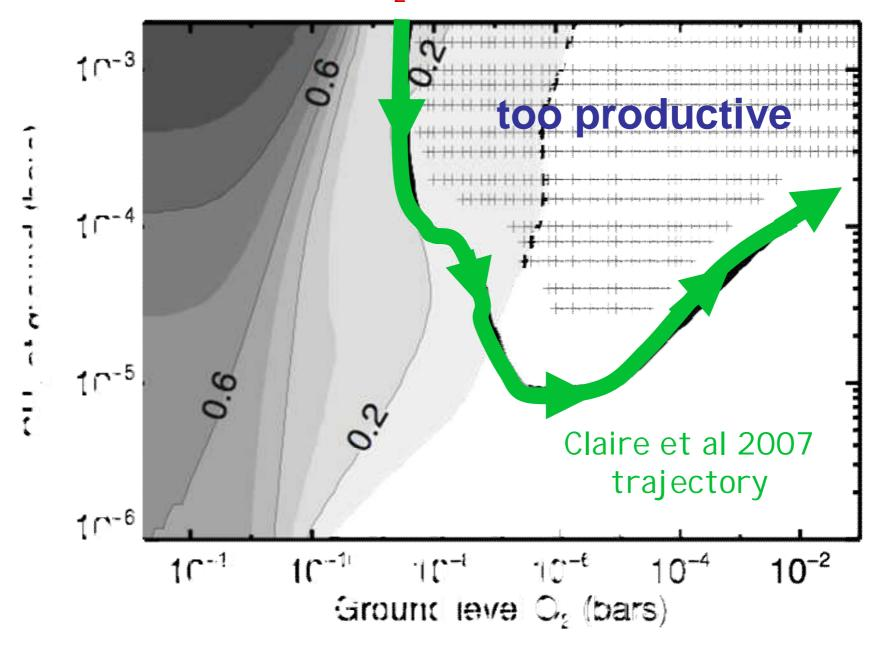
O₂ and CH₄ are supplied by sources at the surface

S₈ and H₂SO₄ can form particles that fall to the surface SO₂, H₂SO₄, HCHO, H₂O₂ etc. can rain out

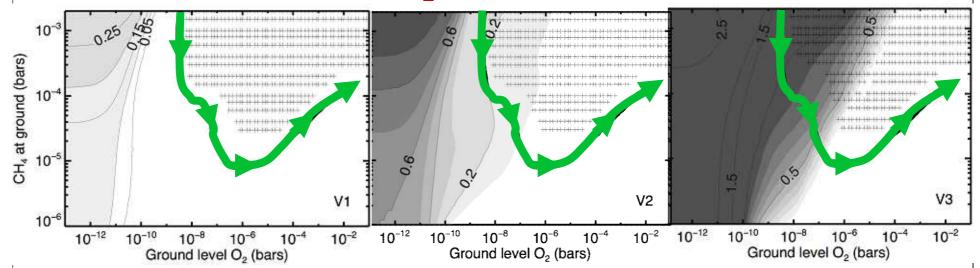
N₂, CO₂, and tropospheric H₂O are held constant



Fraction of volcanic SO₂ that falls out as elemental sulfur



Fraction of volcanic SO₂ that falls out as elemental sulfur



Weak SO₂ Source (low estimate for modern Volcanoes) (high estimate for (Exuberant modern Volcanoes) Volcanoes)

Strong SO₂ Source Archean SO₂ Source

Big SO₂ fluxes into the atmosphere produce big S_8 fluxes out of the atmosphere. All cases produce big H₂SO₄ fluxes

sulfate reduction outcompetes methanogenesis

autotrophy

$$4H_2 + CO_2 \rightarrow CH_4 + 2H_2O$$

 $4H_2 + SO_4^{-2} + H^+ \rightarrow 4H_2O + HS^{-1}$

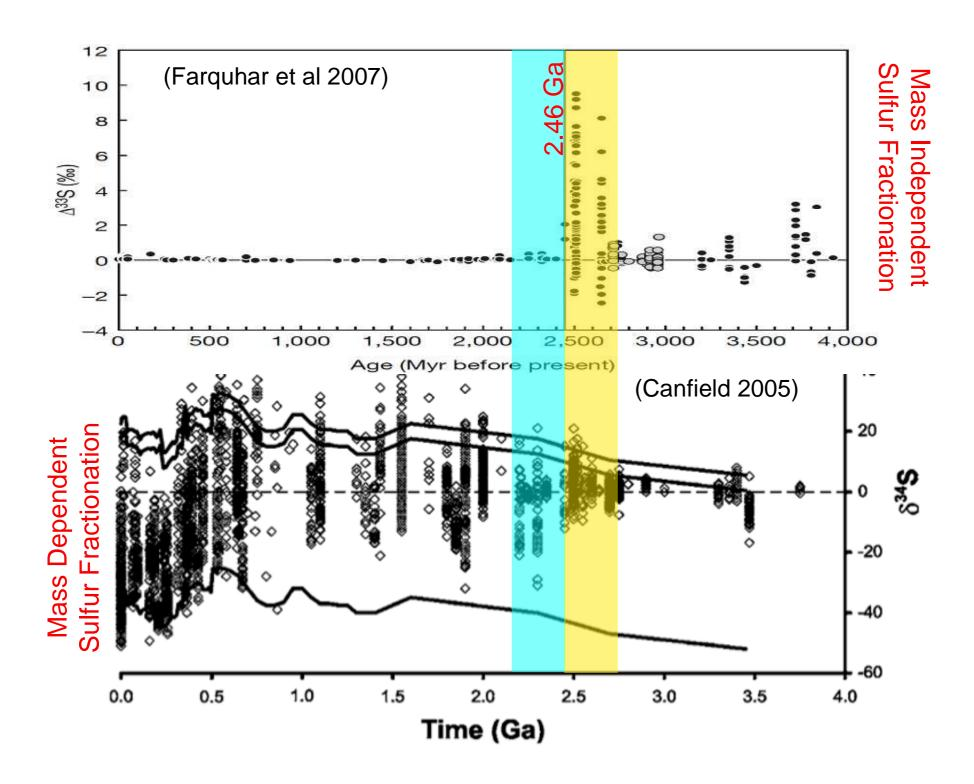
heterotrophy

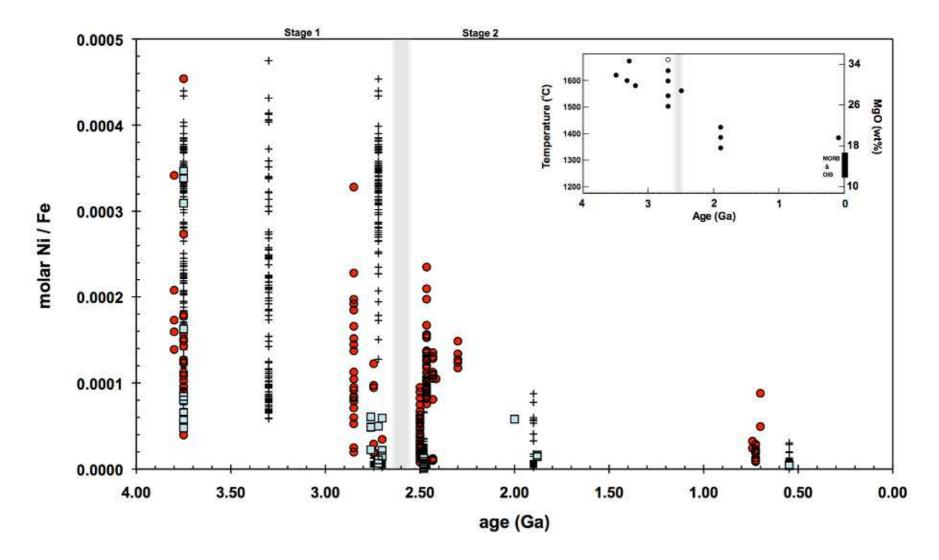
$$CH_3COOH \rightarrow CH_4 + CO_2$$

 $CH_3COO^- + SO_4^{-2} \rightarrow 2HCO_3^- + HS^-$

direct action (theory)

$$CH_4 + SO_4^{-2} \rightarrow HCO_3^{-} + H_2O + HS^{-}$$





Methanogens use Ni to make methane from CO, CO₂. Konhauser et al 2009 show that seawater Ni decreased monotonically and relate this to mantle cooling. Less Ni, less methane formation.

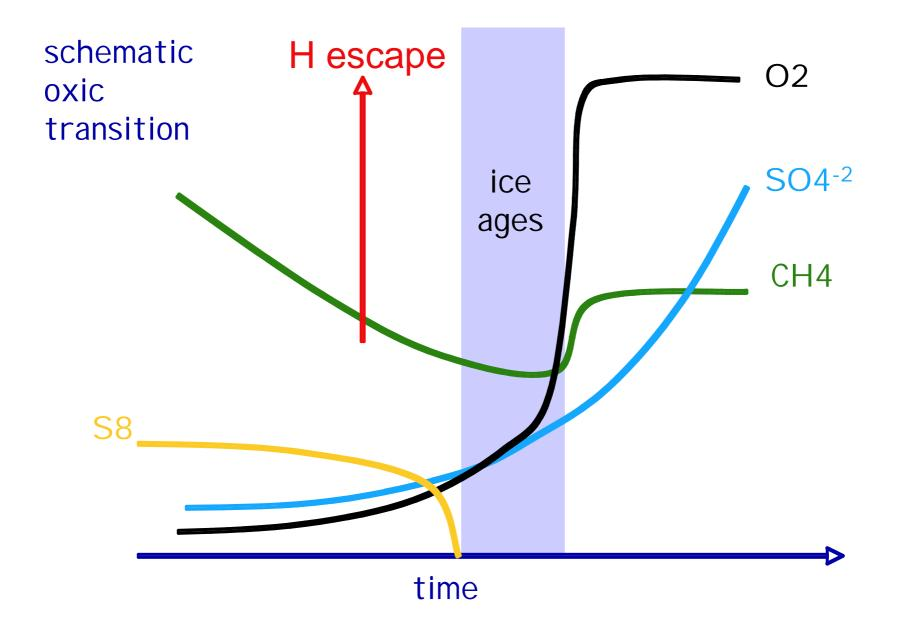
Atmospheric chemistry: CH₄ or O₂ wins

 CH_4 production = reaction w/ O_2 + photolysis loss O_2 production = reaction w/ CH_4 + reaction w/ rocks

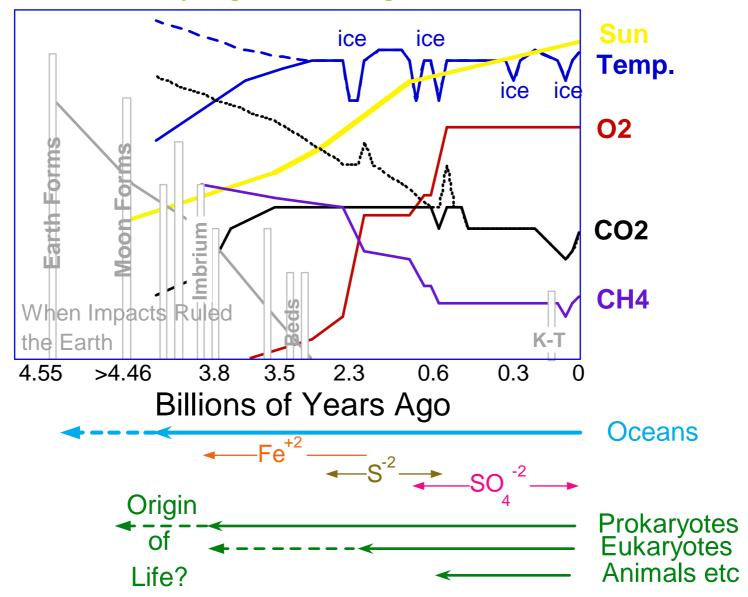
With oxygenic photosynthesis...

- 1. more growth = more death = more CH_4
- 2. CH₄ is less reactive with rocks than O₂
- 3. The first consequence is an Age of Methane

Eventually (i.e. ~500 Myr) the easily oxidized rocks get oxidized and O₂ becomes more stable

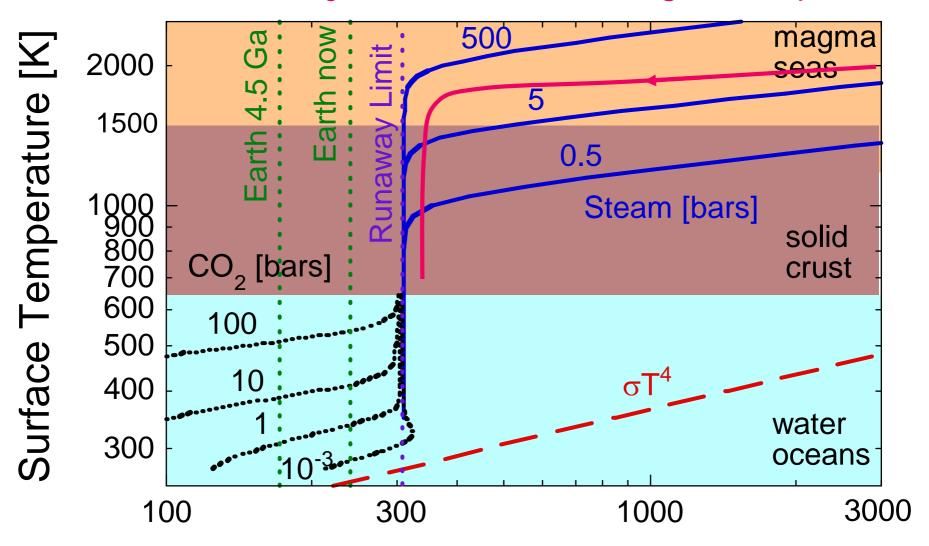


Everything All at Once Together



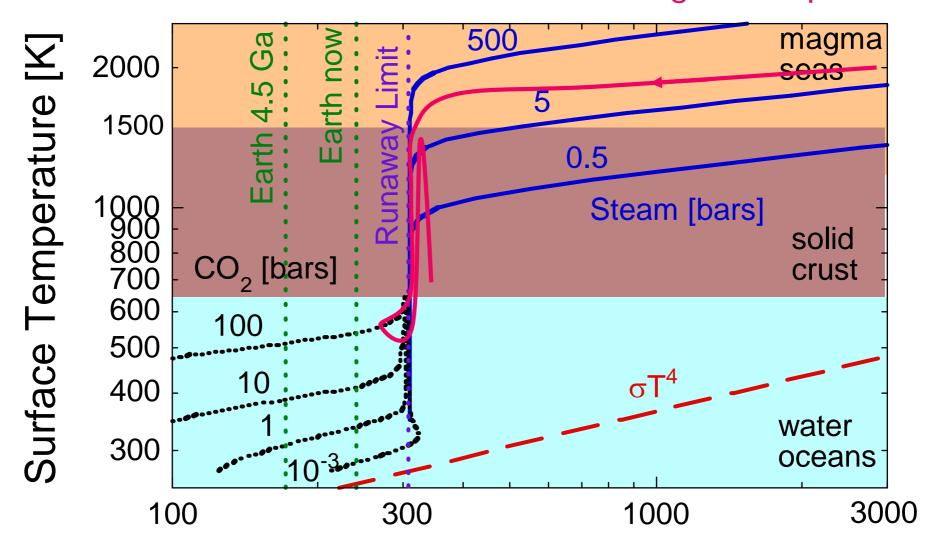
Venus

Venus - dry evolution after a giant impact



Net Insolation + Heat Flow [Watts/m²]

Venus - wet evolution after a giant impact



Net Insolation + Heat Flow [Watts/m²]

Mars

Mars Atmospheric Photochemistry

Classic problem: stability of CO₂
Solution: H₂O photolysis produces OH radical that destroys CO, remakes CO₂
(McElroy, Hunten, Donahue ca 1972)

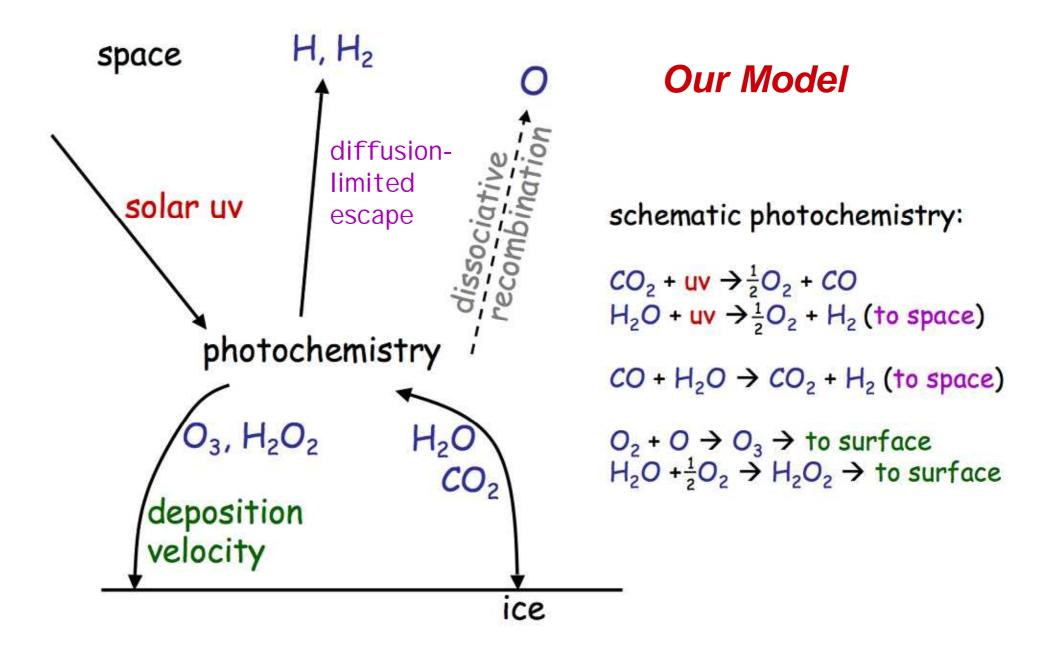
Classic problem: hydrogen escape

Neat idea: nonthermal O escape, such that one

O escapes for every 2H:

 $O_2^+ + e \rightarrow O + O + lots$ of kinetic energy

"dissociative recombination" (McElroy 1972)



Mars Atmospheric Photochemistry

Revisionist problem I: stability of CO.

Why is there so **much** CO?

Solution?

- increase vertical mixing (1970s)
- non-gas-phase chemistry (1990s)
- change the chemical reactions (1990s)
- expect it to go away with 3D models (2000s)

or • invoke very dry "stratosphere"

Mars Atmospheric Photochemistry

Neoclassic problem I: O doesn't escape very fast What happens to H₂O when H escapes? Solution?

- O₂ oxidizes soils (1970s, just before Viking)
- H₂O₂, O₃ oxidize soils (just after Viking)
- ignore the problem (1980s and 1990s)
- or non-gas-phase chemistry (1990s and 2000s)

Today Now: Mars atmosphere is oxidized

$$f(O_2) = 1200-2000 \text{ ppm}$$

 $f(CO) = 800 \text{ ppm}$
 $f(H_2) = 17 \text{ ppm}$

net oxidation vs CO₂ and H₂O is

$$2*f(O_2) - f(H_2) - f(CO) = 1600 - 3200 \text{ ppm O excess}$$

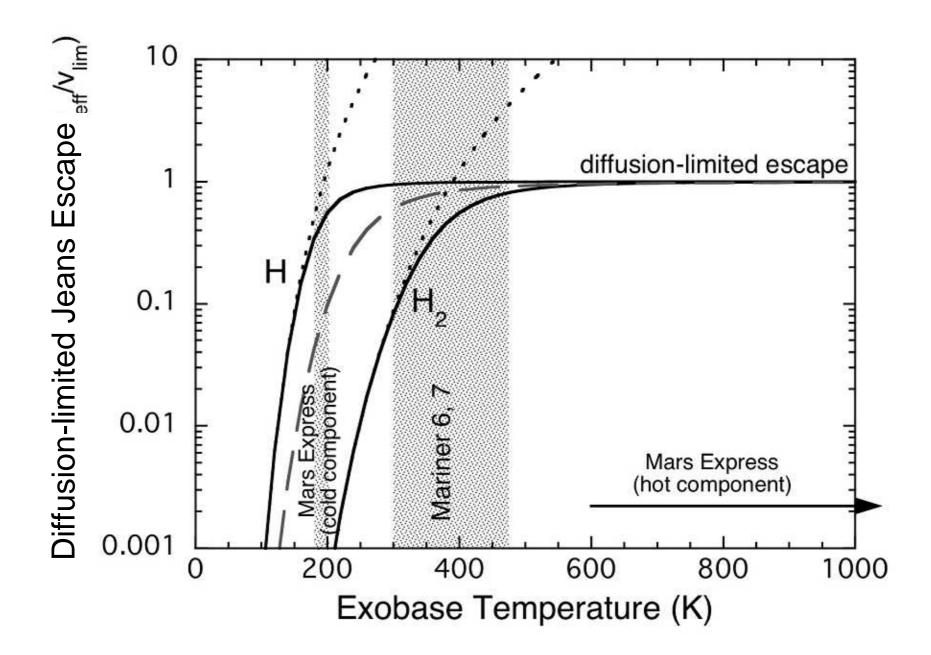
expressed as a pressure, this is 10 - 20 microbars of O

It takes ~10⁵ yrs to build up this much excess O by H escape at current rates

Our Model

The lower boundary condition is to set deposition velocities v_{dep} on reactive species.

On Modern Mars, the key gases are H_2O_2 and O_3 Successful models use $v_{dep} = 0.02$ cm/s This is 3% of v_{dep} on Earth for these same gases

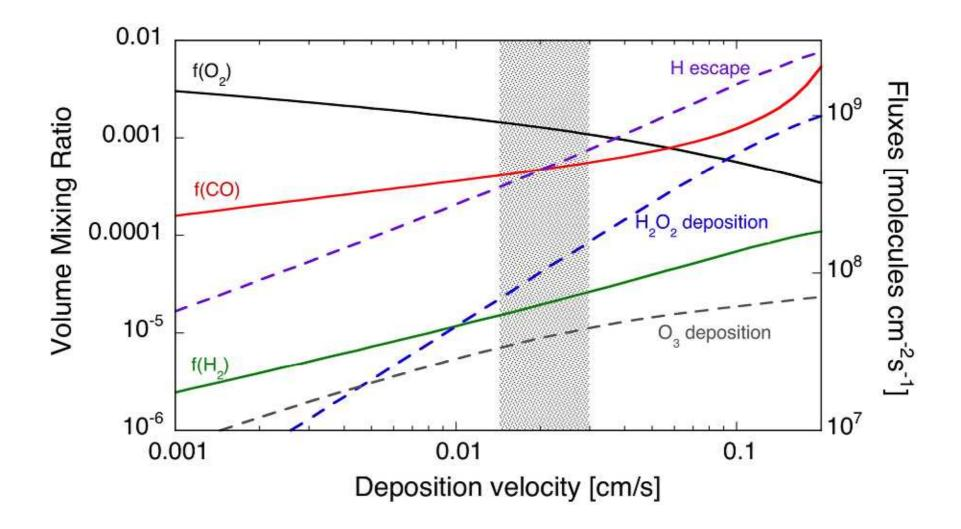


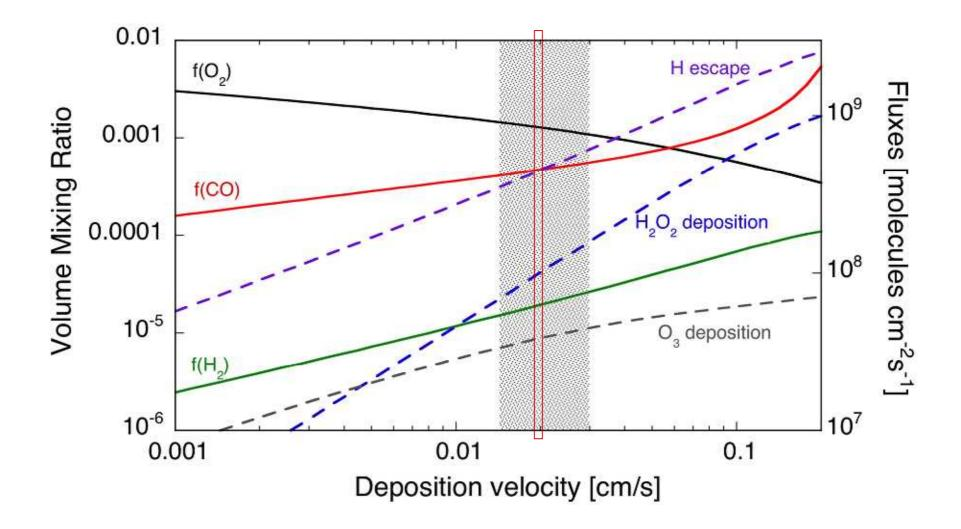
Our Model

The upper boundary condition is to set diffusion limited escape velocities $v_{\rm esc}$ on H and H₂

If H escape from Mars is diffusion-limited, then

- 1) aeronomical details don't matter
- 2) H, D escape is probably not strongly fractionating
- 3) easy to put into photochemical models and
- 4) easy to put into models of ancient Mars
- 5) Our Model is left with a single family of free parameters: the deposition velocity v_{dep}





references

- Anderson, D. E., Jr., Hord, C. W., 1971: Mariner 6 and 7 ultraviolet spectrometer experiment: Analysis of hydrogen Lyman-alpha data. *J. Geophys. Res.*, **76**, 6666-6673.
- Canfield, D. E., 2005 :THE EARLY HISTORY OF ATMOSPHERIC OXYGEN: Homage to Robert M. Garrels. Annu. Rev. EPS., 33, 1-36.
- Claire, M., Catling, D., Zahnle, K., 2007: A Very Weakly Reducing Atmosphere Prior to the Rise in Atmospheric Oxygen. American Geophysical Union, Fall Meeting 2007, abstract #PP21A-06
- Donahue, T. M., 1972: Aeronomy of CO2 Atmospheres: A Review. J. Atmos. Sci., 28, 895-900.
- Farquhar, J., Peters, M., Johnston, D. T., Strauss, H., Masterson, A., wiechert, U., Kaufman, A. J., 2007: Isotopic evidence for Mesoarchaean anoxia and changing atmospheric sulphur chemistry. *Nature*, **449**, 706-709.
- Farquhar, J., Wing, B. A., 2003: Multiple sulfur isotopes and the evolution of the atmosphere. *EPSL*, **213**, 1-13.
- Galli, A., et al., 2007: Energetic Hydrogen and Oxygen Atoms Observed on the Nightside of Mars. *Space Sci. Rev.*, **126**, 267-297.
- Genda, H., Abe, Y., 2005: Enhanced atmospheric loss on protoplanets at the giant impact phase in the presence of oceans., *Nature*, **433**, 842-844.
- Hashimoto, G. L., Abe, Y., Sugita, S., 2007: The chemical composition of the early terrestrial atmosphere: Formation of a reducing atmosphere from CI-like material., *J. Geophys. Res.*, **112**, E05010.
- Hunten, D. M., 1972: Aeronomy of CO2 Atmospheres. Comments on Astrophysics and Space Physics, 4, p.1.
- Kasting, J. F., Pavlov, A. A., 2001: PHOTOCHEMICAL MODELING OF MASS-INDEPENDENT SULFUR ISOTOPE FRACTIONATION IN LOW-02 ATMOSPHERES. Eleventh Annual V. M. Goldschmidt Conference.
- Kasting, J. F., Zahnle, K. J., Pinto, J. P., Young, A. P, 1989: Sulfur, ultraviolet radiation, and the early evolution of life., *Origins of Life and Evolution of the Biosphere*, **19**, 95-108.
- Konhauser, K. O., et al. 2009: Oceanic nickel depletion and a methanogen famine before the Great Oxidation Event. Nature. 458, 750-753.
- Krasnopolsky, V. A., Feldman, P. D., 2001: Detection of Molecular Hydrogen in theAtmosphere of Mars., *Science*, **294**, 1914-1917.
- McElroy, M. B., Donahue, M. T., 1972: Stability of the Martian Atmosphere. *Science*, **177**, 986-988.
- McElroy, M. B., 1972: Mars: An Evolving Atmosphere., Science, 175, 443-445.
- Schaefer, L., Fegley, B., Jr., 2009: Chemistry of atmospheres formed during accretion of the Earth and other terrestrial planets. *Icarus*, submitted.